Pedestrian Countdown

A Practical Guide to Delivery on London's Streets



Adam Scriven

Chief Engineer Signals Delivery Transport For London

September 2013



OVERVIEW

- Background
- Londons 'Roll Out'
- Design
- Implementation



PC@TS installation works at Trafalgar Square



Practical Implementation of PC@TS

BACKGROUND



Why PC@TS in London?

There is a common misconception:

"There isn't enough green time for me to cross"

"Green Man 'Too fast for slow elderly"

• There is frequent confusion:

"What does the 'Blackout' period mean"

PC@TS has been shown to reduce these issues for pedestrians:

Uncertainty reduced allowing more informed crossing decisions

The 'Countdown' facility is liked

After upgrade more felt they had sufficient time to cross



Research and Trials

Research

- Investigation into standardising 'Invitation to cross' Period
- Collaborative TfL and DfT review of 'Countdown' systems
- Over 300 possible combinations of design and layouts reviewed
- Independent public interviews and research carried out

'Off Street' Trials


- Carried out at Transport Research Laboratories (TRL)
- Mocked up a PC@TS Traffic Signal site
- 250 participants took part
- Reinforced view that 'Blackout' period not well understood



Research and Trials

'On Street' Trials

- Permission granted for 8 trial sites
- Video observations and Interviews
- 83% of users interviewed liked PC@TS
- Using PC@TS 88% felt they had sufficient time to cross up from 75%
- Analysis of 'conflicts' in the trial showed no increases





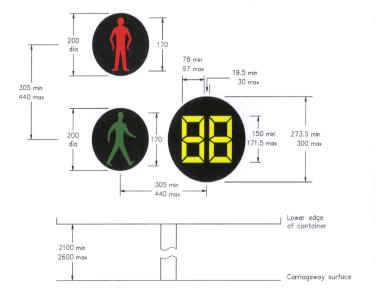
Authorisations for use of PC@TS

Department for Transport (DfT)

- Policy Signs Review 2011
- Dictates the look and location of PC@TS sign
- Site must have a blackout period
- Can be mounted to the left or right of green man

Highways Agency (HA)

- Specification TR2581A
- Numerical indicator counting down 'blackout' period
- The product is a self-contained 'intelligent' unit



Authorised Light Signal	Dimensions do not form part of the sign
Performance requirements:	
Red/green figures	BS EN 12368: 2006
Countdown unit numerical display	BS EN 12966-1: 2005+A1: 2009



London PC@TS Justification

London considers the PC@TS upgrade to any site as a 'Package' of measures with both Pedestrian and Traffic Benefits

- Standardisation of Green Man to 6 Seconds
- Standardisation of 'All Red' time to 3 seconds
- Increase in 'Black Out' time with countdown timer displays
- More information allows users to make more informed crossing decisions
- Potential for increases in traffic green time



Practical Implementation of PC@TS

LONDON'S ROLL OUT



London's PC@TS Delivery Programme

- London has over 4900 Traffic Signal Locations
- PC@TS is now installed at over 100 of these locations
- PC@TS will be installed at 200 locations by the end of this year



London has approximately one third of the total number of traffic signals in the UK



Planning London's PC@TS Delivery Programme

- Strategic Planning:
 - Building a Business Case, Cost Model and Maintenance Strategy
 - Ensuring consistent standards and 'Look and Feel' of PC@TS
 - Securing Equipment supply
 - Develop site selection criteria
- Delivery Planning:
 - Co-ordinating Borough and Client programmes of work
 - Co-ordination with Asset Investment and upgrades
- Understanding our assets:
 - Site surveys
 - Types of Equipment
 - Ducting network condition
 - Cable identification and design



Key Challenges in London's PC@TS Delivery Programme

Each year there are over 1000 schemes carried out on London's Traffic Signals, these range from minor configuration changes to full 'Modernisation' of the infrastructure.

- Scheduling Work
 - Meeting client programmes
 - Balancing Signal Contractor Workloads
 - Co-ordinating Civil Engineering Work
- Permitting
 - Ensure Road Space bookings and permits are in place
 - Minimise 'Lane Rental' costs
- Design Changes
 - Incorporate clients changing requirements
 - Deal with on site issues that impact design



Practical Implementation of PC@TS

DESIGN



Site Suitability



High Level Site Requirements

The site requirements for PC@TS to be authorised are:

- Fixed blackout period
- Far-sided pedestrian signals
- Permanent signal sites

TfL Strategies

- Exclusive 'All Round' Pedestrian Stage
- 'All Round' Pedestrian supplemented with 'Walk With' pedestrian stages
- Exclusive 'Walk With' traffic Pedestrian Stages
- Stand Alone straight over crossings
- Staggered Crossings and Louvered Green Pedestrian signals
- Junctions or Standalone crossing with Far-sided Toucan Facilities



Signal Timings

London's "Golden-Rules" for PC@TS sites

- The 'all red' period must be three seconds long (The remaining intergreen time will be the 'blackout' period.)
- The 'Blackout' period is determined by the crossing width and the average pedestrian walking speed of 1.2m/s
- 'Blackout' periods are not variable and must be fixed in the PROM so that they cannot be changed on site.
- The minimum 'Invitation to Cross' (green person) period should be 6 seconds



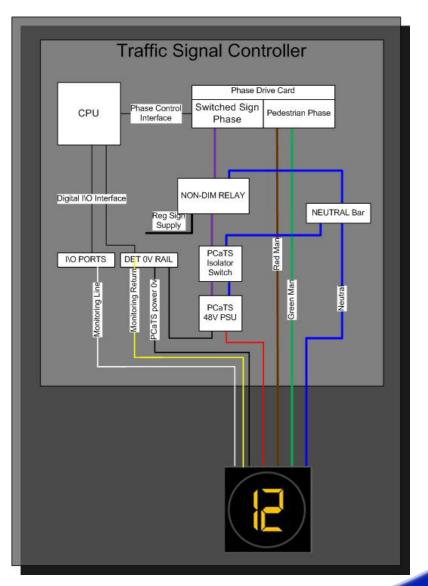
Practical Implementation of PC@TS

IMPLEMENTATION



Equipment

- LV and ELV units available
- Only require 7 cores for connection as 'Intelligent' unit
- 'Self-learning' unit derives timings from pedestrian red and green
- Powered by switched/regulatory sign output
- PC@TS is treated as a 'Phase' in the controller
- Master 'kill' switch fitted for PC@TS
- PSU can only support 8 units
- Non-dim kit fitted to ensure power supply





Configuration

- Switched sign output must be configured as a 'real' phase
- Associated hardware for phase is required
- Input from PC@TS inverted (open circuit active)
- PC@TS DFM active time set to 15 minutes
- Under UTC 'JM' or 'PM' bit returned if there is a PC@TS fault

'Special Conditioning' Statements

Lamps on stream/s = Power to PC@TS unit

Lamps off stream/s = No power to PC@TS unit

If RLF2 during the 'blackout' period then power to the PC@TS should be immediately switched off



Commissioning

- What to check:
 - Ensure units 'learn' and count down correctly
 - Ensure 'All Red' Periods are 3 Seconds
 - Ensure each unit has a working fault monitoring input
 - Check units work when site is dimmed
- What can go wrong:
 - Units fail when dimmed
 - PC@TS cable short circuit
 - Correct brackets have been supplied
 - PC@TS cable too short





Conclusion

PC@TS Technology is fit for large scale 'roll out'

- Research and trial data available to support implementation
- HA and DfT Approvals are in place for PC@TS
- London specific suitability and design standards are in place
- Suitable Equipment is available for LV and ELV sites
- Controller configuration and hardware requirements understood
- PC@TS specific commissioning checks identified

TfL has produced a Technical Information Pack, this is intended as a resource for other Local Authorities in England who are considering implementing Pedestrian Countdown;

http://www.tfl.gov.uk/businessandpartners/publications/25956.aspx



Questions



